4-611





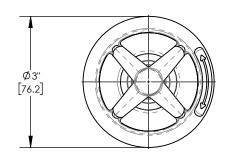
PRODUCT FEATURES

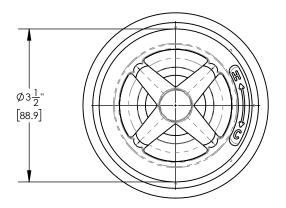
- Style: Transitional
- Collection: Works
- Temperature Controlled By Thermostatic
- Cross Handle
- " "Diverter Arrrows" Engraved
- •

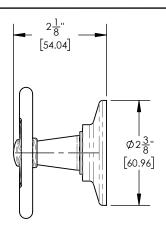
■ TECHNICAL DETAILS

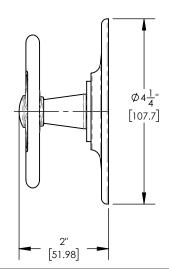
ADA Compliance: Yes
Access Hole: 3" x 8"
Number of Handles: 2
Handle Spread: 5"
Top Handle Turn Angle: Quarter Turn
Bottom Handle Turn Angle: 115° - 118°
Installation Type: Wall Mounted
Primary Material: Brass
Valve Material: Ceramic
Flow Restriction: 6.5 gpm
Water Pressure Maximum: 85 PSI
Water Pressure Minimum: 20 PSI
Water Pressure Recommended: 60 PSI

PRODUCT DIMENSIONS









www. phylrich.com

1261 Logan Avenue, Costa Mesa, California 92626. Phone: 714.361.4800 Fax: 714.617.3120

